# Coverage Adjusted Entropy Estimation \*

Vincent Q. Vu, Bin Yu, Robert E. Kass {\text{Vqv, binyu}@stat.berkeley.edu, kass@stat.cmu.edu} {\text{Department of Statistics, University of California, Berkeley}} {\text{Department of Statistics and Center for the Neural Basis of Cognition, Carnegie Mellon University}}

# Abstract

June 5, 2007

Data on "neural coding" have frequently been analyzed using information-theoretic measures. These formulations involve the fundamental, and generally difficult statistical problem of estimating entropy. We review briefly several methods that have been advanced to estimate entropy, and highlight a method, the coverage adjusted entropy estimator (CAE), due to Chao and Shen that appeared recently in the environmental statistics literature. This method begins with the elementary Horvitz-Thompson estimator, developed for sampling from a finite population and adjusts for the potential new species that have not yet been observed in the sample—these become the new patterns or "words" in a spike train that have not yet been observed. The adjustment is due to I.J. Good, and is called the Good-Turing coverage estimate. We provide a new empirical regularization derivation of the coverage-adjusted probability estimator, which shrinks the MLE. We prove that the CAE is consistent and first-order optimal, with rate  $O_P(1/\log n)$ , in the class of distributions with finite entropy variance and that within the class of distributions with finite qth moment of the log-likelihood, the Good-Turing coverage estimate and the total probability of unobserved words converge at rate  $O_P(1/(\log n)^q)$ . We then provide a simulation study of the estimator with standard distributions and examples from neuronal data, where observations are dependent. The results show that, with a minor modification, the CAE performs much better than the MLE and is better than the Best Upper Bound estimator, due to Paninski, when the number of possible words m is unknown or infinite.

<sup>\*</sup>To appear in a special issue of Statistics in Medicine on neuronal data analysis.

## 1 Introduction

The problem of "neural coding" is to elucidate the representation and transformation of information in the nervous system. [17] An appealing way to attack neural coding is to take the otherwise vague notion of "information" to be defined in Shannon's sense, in terms of entropy. [20] This project began in the early days of cybernetics [24, 11], received considerable impetus from work summarized in the book *Spikes: Exploring the Neural Code* [18], and continues to be advanced by many investigators. In most of this research, the findings concern the mutual information between a stimulus and a neuronal spike train response. For a succinct overview see [4]. The mutual information, however, is the difference of marginal and expected conditional entropies; to compute it from data one is faced with the basic statistical problem of estimating the entropy<sup>1</sup>

$$H := -\sum_{x \in \mathcal{X}} P(x) \log P(x) \tag{1}$$

of an unknown discrete probability distribution P over a possibly infinite space  $\mathcal{X}$ , the data being conceived as random variables  $X_1, \ldots, X_n$  with  $X_i$  distributed according to P. An apparent method of estimating the entropy is to apply the formula after estimating P(x) for all  $x \in \mathcal{X}$ , but estimating a discrete probability distribution is, in general, a difficult nonparametric problem. Here, we point out the potential use of a method, the coverage adjusted estimator (CAE), due to Chao and Shen [5], which views estimation of entropy as analogous to estimation of the total of some variable distributed across a population, which in turn may be estimated by a simple device introduced by Horvitz and Thompson [8]. We provide an alternative derivation of this estimator, establish optimality of its rate of convergence, and provide simulation results indicating it can perform very well in finite samples—even when the observations are mildly dependent. The simulation results for data generated to resemble neuronal spike trains are given in Figure 1, where the estimator is labeled CAE. In Section 2 we provide background material. Section 3 contains our derivation of the estimator and the convergence result, and Section 4 the description of the simulation study and additional simulation results.

<sup>&</sup>lt;sup>1</sup>Unless otherwise stated, we take all logarithms to be base 2 and define  $0 \log 0 = 0$ .

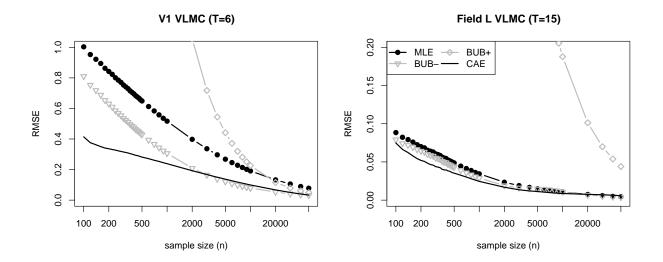


Figure 1: Comparison of entropy estimators in terms of root mean squared error, as a function of sample size, for word lengths T=6 from V1 data (left) and T=15 from Field L data (right). Full definitions are given in Section 4. The samples of size n are drawn from a stationary variable length Markov chain (VLMC) [10] used to model neuronal data from visual (V1) and auditory (Field L) systems. We followed the "direct method" and divided each sample sequence into words, which are blocks of length T. The plots display the root mean squared error (RMSE) of the estimates of H/T. The RMSE was estimated by averaging 1000 independent realizations. MLE is the "naive" empirical plug-in estimate. CAE is the coverage adjusted estimator. BUB+ is the BUB estimator [16] with its m parameter set to the maximum possible number of words (V1:  $6^T = 46,656$ , Field L:  $2^T = 32,768$ ). BUB- is the BUB estimator with m set, naively, to the observed number of words. The actual values of H/T are V1: 1.66 and Field L: 0.151. The BUB+ estimator has a very large RMSE resulting from specifying m as the maximum number of words. The CAE estimator performs relatively well, especially for sample sizes as small as several hundred words.

# 2 Background

In linguistic applications,  $\mathcal{X}$  could be the set of words in a language, with P specifying their frequency of occurrence. For neuronal data,  $X_i$  often represents the number of spikes (action potentials) occurring during the ith time bin. Alternatively, when a fine resolution of time is used (such as  $\Delta t = 1$  millisecond), the occurrence of spikes is indicated by a binary sequence, and  $X_i$  becomes the pattern, or "word," made up of 0-1 words or "letters," for the ith word. This is described in Figure 2, and it is the basis for the widely-used "direct method" proposed by Strong  $et\ al.\ [21]$ . The number of possible words  $m := |\{x \in \mathcal{X} : P(x) > 0\}|$  is usually unknown and possibly infinite. In the example in Figure 2, the maximum number of words is the total number

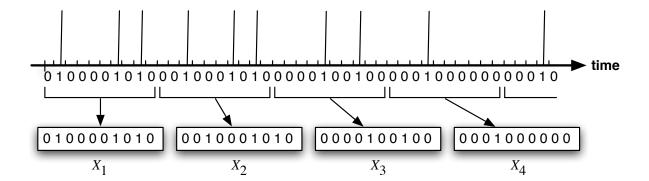


Figure 2: The top row depicts 45 milliseconds of a hypothetical spike train. The ticks on the time axis demarcate  $\Delta t = 1$  millisecond bins (intervals). The spike train is discretized into a sequence of counts. Each count is the number of spikes that fall within a single time bin. Subdividing this sequence into words of length T = 10 leads to the words shown at the bottom. The words  $X_1, X_2, \ldots$  take values in the space  $\mathcal{X} = \{0, 1\}^{10}$  consisting of all 0-1 strings of length 10.

of 0-1 strings of length T. For T=10 this number is 1024; for T=20 it is well over one million, and in general there is an exponential explosion with increasing T. Furthermore, the phenomenon under investigation will often involve fine time resolution, necessitating a small bin size  $\Delta t$  and thus a large T. For large T, the estimation of P(x) is likely to be challenging.

We note that Strong et al. [21] calculated the entropy rate. Let  $\{W_t : t = 1, 2, ...\}$  be a discretized (according to  $\Delta t$ ) spike train as in the example in Figure 2. If  $\{W_t\}$  is a stationary process, the entropy of a word, say  $X_1 = (W_1, ..., W_T)$ , divided by its length T is non-increasing in T and has a limit as  $T \to \infty$ , i.e.

$$\lim_{T \to \infty} \frac{1}{T} H(X_1) = \lim_{T \to \infty} \frac{1}{T} H(W_1, \dots, W_T) =: H'$$
(2)

exists [6]. This is the entropy rate of  $\{W_t\}$ . The word entropy is used to estimate the entropy rate. If  $\{W_t\}$  has finite range dependence, then the above entropy factors into a sum of conditional entropies and a single marginal entropy. Generally, the word length is chosen to be large enough so that  $H(W_1, \ldots, W_T)/T$  is a close approximation to H', but not so large that there are not enough words to estimate  $H(W_1, \ldots, W_T)$ . Strong *et al.* [21] proposed that the entropy rate estimate be extrapolated from estimates of the word entropy over a range of word lengths. We do not address

this extrapolation, but rather focus on the problem of estimating the entropy of a word.

In the most basic case the observations  $X_1, \ldots, X_n$  are assumed to be independent and identically distributed (i.i.d.). Without loss of generality, we assume that  $\mathcal{X} \subseteq \mathbb{N}$  and that the words <sup>2</sup> are labeled  $1, 2, \ldots$  The seemingly most natural estimate is the *empirical plug-in* estimator

$$\hat{H} := -\sum_{x} \hat{P}(x) \log \hat{P}(x), \tag{3}$$

which replaces the unknown probabilities in (1) with the empirical probabilities  $\hat{P}(x) := n_x/n$ , that is the observed proportion  $n_x/n$  of occurrences of the word x in  $X_1, \ldots, X_n$ . The empirical plug-in estimator is often called the "naive" estimate or the "MLE"-after the fact that  $\hat{P}$  is the maximum likelihood estimate of P. We will use "MLE" and "empirical plug-in" interchangeably. From Jensen's Inequality it is readily seen that the MLE is negatively biased unless P is trivial. In fact no unbiased estimate of entropy exists, see [16] for an easy proof.

In the finite m case, Basharin [3] showed that the MLE is biased, consistent, and asymptotically normal with variance equal to the *entropy variance* Var[log  $P(X_1)$ ]. Miller [13] previously studied the bias independently and provided the formula

$$\mathbb{E}\hat{H} - H = -\frac{m-1}{2n} + O(1/n^2). \tag{4}$$

The bias dominates the mean squared error of the estimator [1], and has been the focus of recent studies [23, 16].

The original "direct method" advocated an ad-hoc strategy of bias reduction based on a subsampling extrapolation [21]. A more principled correction based on the jackknife technique was proposed earlier by Zahl [27]. The formula (4) suggests a bias correction of adding (m-1)/(2n)to the MLE. This is known as the Miller-Maddow correction. Unfortunately, it is an asymptotic correction that depends on the unknown parameter m. Paninski [16] observed that both the MLE and Miller-Maddow estimates fall into a class of estimators that are linear in the frequencies of ob-

<sup>&</sup>lt;sup>2</sup>The information theory literature traditionally refers to  $\mathcal{X}$  as an *alphabet* and its elements as *symbols*. It is natural to call a tuple of symbols a word, but the problem of estimating the entropy of the T-tuple word reduces to that of estimating the entropy in an enlarged space (of T-tuples).

served word counts  $f_j = |\{n_x : n_x = j\}|$ . He proposed an estimate, "Best Upper Bounds" (BUB), based on numerically minimizing an upper-bound on the bias and variance of such estimates when m is assumed finite and known. We note that in the case that m is unknown, it can be replaced by an upper-bound, but the performance of the estimator is degraded.

Bayesian estimators have also been proposed for the finite m case by Wolpert and Wolf [25]. Their approach is to compute the posterior distribution of entropy based on a symmetric Dirichlet prior on P. Nemenman  $et\ al.$  [14] found that the Dirichlet prior on P induces a highly concentrated prior on entropy. They argued that this property is undesirable and proposed an estimator based on a Dirichlet mixture prior with the goal of flattening the induced prior distribution on entropy. Their estimate requires a numerical integration and also the unknown parameter m, or at least an upper-bound. The estimation of m is even more difficult than the estimation of entropy [1], because it corresponds to estimating  $\lim_{a\downarrow 0} \sum_x [P(x)]^a$ .

In the infinite m case, Antos and Kontoyiannis [1] proved consistency of the empirical plug-in estimator and showed that there is no universal rate of convergence for any estimator. However, Wyner and Foster [26] have shown that the best rate (to first order) for the class of distributions with with finite entropy variance or equivalently finite log-likelihood second moment

$$\sum_{x} P(x)(\log P(x))^{2} < \infty \tag{5}$$

is  $O_P(1/\log n)$ . This rate is achieved by the empirical plug-in estimate as well as an estimator based on match lengths. Despite the fact that the empirical plug-in estimator is asymptotically optimal, its finite sample performance leaves much to be desired.

Chao and Shen [5] proposed a coverage adjusted entropy estimator intended for the case when there are potentially unseen words in the sample. This is always the case when m is relatively large or infinite. Intuitively, low probability words are typically absent from most sequences, i.e. the expected sample coverage is < 1, but in total, the missing words can have a large contribution to H. The estimator is based on plug-in of a coverage adjusted version of the empirical probability into the Horvitz-Thompson [8] estimator of a population total. They presented simulation results showing that the estimator seemed to perform quite well, especially in the small sample size regime,

when compared to the usual empirical plug-in and several bias corrected variants. The estimator does not require knowledge of m, but they assumed a finite m. We prove here (Theorem 1) that the coverage adjusted estimator also works in the infinite m case. Chao and Shen also provided approximate confidence intervals for the coverage adjusted estimate, however they are asymptotic and depend on the assumption of finite m.

The problems of entropy estimation and estimation of the distribution P are distinct. Entropy estimation should be no harder than estimation of P, since H is a functional of P. However, several of the entropy estimators considered here depend either implicitly or explicitly on estimating P. BUB is linear in the frequency of observed word counts  $f_j$ , and those are 1-to-1 with the empirical distribution  $\hat{P}$  up to labeling. In general, any symmetric estimator is a function of  $\hat{P}$ . The only estimators mentioned above that does not depend on  $\hat{P}$  is the match length estimator. For the coverage adjusted estimator, the dependence on estimating P is only through estimating P(k) for observed words k.

# 3 Theory

Unobserved words—those that do not appear in the sample, but have non-zero probability—can have a great impact on entropy estimation. However, these effects can be mitigated with two types of corrections: Horvitz-Thompson adjustment and coverage adjustment of the probability estimate. Section 3.1 contains an exposition of some of these effects. The adjustments are described in Section 3.2 along with the definition of the resulting coverage adjusted entropy estimator. A key ingredient of the estimator is a coverage adjusted probability estimate. We provide a novel derivation from the viewpoint of regularization in Section 3.3. Lastly, Section 3.4 concludes the theoretical study with our rate of convergence results.

Throughout this section we assume that  $X_1, \ldots, X_n$  is an i.i.d. sequence from the distribution P on the countable set  $\mathcal{X}$ . Without loss of generality, we assume that the P(k) > 0 for all  $k \in \mathcal{X}$ 

and write  $p_k$  for  $P(k) = \mathbb{P}(X_i = k)$ . As before,  $m := |\mathcal{X}|$  and possibly  $m = \infty$ . Let

$$n_k := \sum_{i=1}^n 1\{X_i = k\} \tag{6}$$

be the number of times that the word k appears in the sequence  $X_1, \ldots, X_n$ , with  $1\{\cdot\}$  denoting the indicator of the event  $\{\cdot\}$ .

#### 3.1 The Unobserved Word Problem

The set of observed words S is the set of words that appear at least once in the sequence  $X_1, \ldots, X_n$ , i.e.

$$S := \{k : n_k > 0\}. \tag{7}$$

The complement of S, i.e.  $\mathcal{X}\backslash S$ , is the set of unobserved words. There is always a non-zero probability of unobserved words, and if m > n or  $m = \infty$  then there are always unobserved words. In this section we describe two effects of the unobserved words pertaining to entropy estimation.

Given the set of observed words S, the entropy of P can be written as the sum of two parts:

$$H = -\sum_{k \in S} p_k \log p_k - \sum_{k \notin S} p_k \log p_k. \tag{8}$$

One part is the contribution of observed words; the other is the contribution of unobserved words. Suppose for a moment that  $p_k$  is known exactly for  $k \in S$ , but unknown for  $k \notin S$ . Then we could try to estimate the entropy by

$$-\sum_{k \in S} p_k \log p_k,\tag{9}$$

but there would be an error in the estimate unless the sample coverage

$$C := \sum_{k \in S} p_k \tag{10}$$

is identically 1. The error is due to the contribution of unobserved words and thus the unobserved

summands:

$$-\sum_{k \notin S} p_k \log p_k. \tag{11}$$

This error could be far from negligible, and its size depends on the  $p_k$  for  $k \notin S$ . However, there is an adjustment that can be made so that the adjusted version of (9) is an unbiased estimate of H. This adjustment comes from the Horvitz-Thompson [8] estimate of a population total, and we will review it in Section 3.2.

Unfortunately,  $p_k$  is unknown for both  $k \in S$  and  $k \notin S$ . A common estimate for  $p_k$  is the MLE/empirical  $\hat{p}_k := n_k/n$ . Plugging this estimate into (9) gives the MLE/empirical plug-in estimate of entropy:

$$\hat{H} := -\sum_{k} \hat{p}_k \log \hat{p}_k = -\sum_{k \in S} \hat{p}_k \log \hat{p}_k, \tag{12}$$

because  $\hat{p}_k = 0$  for all  $k \notin S$ . If the sample coverage C is < 1, then this is a degenerate estimate because  $\sum_{k \in S} \hat{p}_k = 1$  and so  $\hat{p}_k = 0$  for all  $k \notin S$ . Thus, we could shrink the estimate of  $p_k$  on S toward zero so that its sum over S is < 1. This is the main idea behind the coverage adjusted probability estimate, however we will derive it from the viewpoint of regularization in Section 3.3.

We have just seen that unobserved words can have two negative effects on entropy estimation: unobserved summands and error-contaminated summands. The "size," or non-coverage, of the set of unobserved words can be measured by 1 minus the sample coverage:

$$1 - C = \sum_{k \notin S} p_k = \mathbb{P}(X_{n+1} \notin S|S). \tag{13}$$

Thus, it is also the conditional probability that a future observation  $X_{n+1}$  is not a previously observed word. So the average non-coverage is

$$\mathbb{E}(1-C) = \mathbb{P}(X_{n+1} \notin S) = \sum_{k} p_k (1-p_k)^n.$$
 (14)

and in general  $\mathbb{E}(1-C) > 0$ . Its rate of convergence to 0, as  $n \to \infty$ , depends on P and can be very slow. (See the corollary to Theorem 2 below). It is necessary to understand how to mitigate the effects of unobserved words on entropy estimation.

## 3.2 Coverage Adjusted Entropy Estimator

Chao and Shen [5] observed that entropy can be thought of as the total  $\sum_k y_k$  of an unknown population consisting of elements  $y_k = -p_k \log p_k$ . For the general problem of estimating a population total, the Horvitz-Thompson estimator [8],

$$\sum_{k \in S} \frac{y_k}{\mathbb{P}(k \in S)} = \sum_k \frac{y_k}{\mathbb{P}(k \in S)} 1\{k \in S\},\tag{15}$$

provides an unbiased estimate of  $\sum_k y_k$ , under the assumption that the inclusion probabilities  $\mathbb{P}(k \in S)$  and  $y_k$  are known for  $k \in S$ . For the i.i.d. sequence  $X_1, \ldots, X_n$  the probability that word k is unobserved in the sample is  $(1 - p_k)^n$ . So the inclusion probability is  $1 - (1 - p_k)^n$ . Then the Horvitz-Thompson adjusted version of (9) is

$$\sum_{k \in S} \frac{-p_k \log p_k}{1 - (1 - p_k)^n}.$$
 (16)

All that remains is to estimate  $p_k$  for  $k \in S$ . The empirical  $\hat{p}_k$  can be plugged into the above formula, however, as we stated in the previous section, it is a degenerate estimate when C < 1 because it assigns 0 probability to  $k \notin S$  and, thus, tends to overestimates the inclusion probability. We will discuss this further in Section 3.3.

In a related problem, Ashbridge and Goudie [2] considered finite populations with elements  $y_k = 1$ , so that (15) becomes an estimate of the population size. They found that  $\hat{P}$  did not work well and suggested using instead a coverage adjusted estimate  $\tilde{P} := \hat{C}\hat{P}$ , where  $\hat{C}$  is an estimate of C. Chao and Shen recognized this and proposed using the Good-Turing [7, 19] coverage estimator:

$$\hat{C} := 1 - \frac{f_1}{n},\tag{17}$$

where  $f_1 := \sum_k 1\{n_k = 1\}$  is the number of singletons in the sequence  $X_1, \ldots, X_n$ . This leads to the coverage adjusted entropy estimator:

$$\tilde{H} := -\sum_{k} \frac{\tilde{p}_k \log \tilde{p}_k}{1 - (1 - \tilde{p}_k)^n},\tag{18}$$

where  $\tilde{p}_k := \hat{C}\hat{p}_k$ . Chao and Shen gave an argument for  $C\hat{P}$  based on a conditioning property of the multinomial distribution. In the next section we give a different derivation from the perspective of regularization of an empirical risk, and give upper-bounds for the bias and variance of  $\hat{C}$ .

#### 3.3 Regularized Probability Estimation

Consider the problem of estimating P under the entropy loss  $L(q, x) = -\log Q(x)$ , for Q satisfying  $Q(k) = q_k \ge 0$  and  $\sum q_k = 1$ . This loss function is closely aligned with the problem of entropy estimation because the risk, i.e. the expected loss on a future observation,

$$R(Q) := -\mathbb{E}\log Q(X_{n+1}) \tag{19}$$

is uniquely minimized by Q = P and its optimal value is the entropy of P. The MLE  $\hat{P}$  minimizes the empirical version of the risk

$$\hat{R}(Q) := -\frac{1}{n} \sum_{i=1}^{n} \log Q(X_i). \tag{20}$$

As stated previously in Section 3.1, this is a degenerate estimate when there are unobserved words. More precisely, if the expected coverage  $\mathbb{E}C < 1$  (which is true in general), then  $R(\hat{P}) = \infty$ .

Analogously to (8), the expectation in (19) can be split into two parts by conditioning on whether  $X_{n+1}$  is a previously observed word or not:

$$R(Q) = -\mathbb{E}[\log Q(X_{n+1})|X_{n+1} \in S] \,\mathbb{P}(X_{n+1} \in S) - \mathbb{E}[\log Q(X_{n+1})|X_{n+1} \notin S] \,\mathbb{P}(X_{n+1} \notin S).$$
(21)

Since  $\mathbb{P}(X_{n+1} \in S)$  does not depend on Q, minimizing (21) with respect to Q is equivalent to minimizing

$$-\mathbb{E}[\log Q(X_{n+1})|X_{n+1} \in S] - \lambda^* \mathbb{E}[\log Q(X_{n+1})|X_{n+1} \notin S], \tag{22}$$

where  $\lambda^* = \mathbb{P}(X_{n+1} \notin S) / \mathbb{P}(X_{n+1} \in S)$ . We cannot distinguish the probabilities of the unobserved words on the basis of the sample. So consider estimates Q which place constant probability on

 $x \notin S$ . Equivalently, these estimates treat the unobserved words as a single class and so the risk reduces to the equivalent form:

$$-\mathbb{E}[\log Q(X_{n+1})|X_{n+1} \in S] - \lambda^* \mathbb{E}\log\left[1 - \sum_{k \in S} Q(k)\right]. \tag{23}$$

The above expectations only involve evaluating Q at observed words. Thus, (20) is more natural as an estimate of  $-\mathbb{E}[\log Q(X_{n+1})|X_{n+1} \in S]$ , than as an estimate of R(Q). If we let  $\lambda$  be any estimate of the odds ratio  $\lambda^* = \mathbb{P}(X_{n+1} \notin S)/\mathbb{P}(X_{n+1} \in S)$ , then we arrive at the regularized empirical risk,

$$\tilde{R}(q;\lambda) := -\frac{1}{n} \sum_{i} \log Q(X_i) - \lambda \log \left[ 1 - \sum_{i} Q(X_i) \right]. \tag{24}$$

This is the usual empirical risk with an additional penalty on the total mass assigned to observed words. It can be verified that the minimizer, up to an equivalence, is  $(1 + \lambda)^{-1}\hat{P}$ . This estimate shrinks the MLE towards 0 by the amount  $(1+\lambda)^{-1}$ . Any Q which agrees with  $(1+\lambda)^{-1}\hat{P}$  on S is a minimizer of (24). Note that  $(1+\lambda^*)^{-1} = \mathbb{P}(X_{n+1} \in S) = \mathbb{E}C$  is the expected coverage, rather than the sample coverage C.  $\hat{C}$  can be used to estimate both  $\mathbb{E}C$  and C, however it is actually better as an estimate of  $\mathbb{E}C$  because McAllester and Schapire [12] have shown that  $\hat{C} = C + O_P(\log n/\sqrt{n})$ , whereas we prove in the appendix the following proposition.

**Proposition 1.** 
$$0 \ge \mathbb{E}(\hat{C} - C) = -\sum_k p_k^2 (1 - p_k)^{n-1} \ge (1 - 1/n)^{n-1}/n \sim -e^{-1}/n \text{ and } \text{Var } \hat{C} \le 4/n.$$

So  $\hat{C}$  is a  $1/\sqrt{n}$  consistent estimate of  $\mathbb{E}C$ . Using  $\hat{C}$  to estimate  $\mathbb{E}C = (1 + \lambda^*)^{-1}$ , we obtain the coverage adjusted probability estimate  $\tilde{P} = \hat{C}\hat{P}$ .

#### 3.4 Convergence Rates

In the infinite m case, Antos and Kontoyiannis [1] proved that the MLE is universally consistent almost surely and in  $L^2$ , provided that the entropy exists. However, they also showed that there can be no universal rate of convergence for entropy estimation. Some additional restriction must be made beyond the existence of entropy in order to obtain a rate of convergence. Wyner and Foster [26] found that for the weakest natural restriction,  $\sum_k p_k(\log p_k)^2 < \infty$ , the best rate of

convergence, to first order, is  $O_P(1/\log n)$ . They proved that the MLE and an estimator based on match lengths achieves this rate. Our main theoretical result is that the coverage adjusted estimator also achieves this rate.

**Theorem 1.** Suppose that  $\sum_k p_k (\log p_k)^2 < \infty$ . Then as  $n \to \infty$ ,

$$\tilde{H} = H + O_P(1/\log n). \tag{25}$$

In the previous section we employed  $\hat{C} = 1 - f_1/n$ , in the regularized empirical risk (24). As for the observed sample coverage,  $C = \mathbb{P}(X_{n+1} \in S|S)$ , McAllester and Schapire [12] proved that  $\hat{C} = \mathbb{P}(X_{n+1} \in S|S) + O_P(\log n/\sqrt{n})$ , regardless of the underlying distribution. Our theorem below together with McAllester and Schapire's implies a rate of convergence on the total probability of unobserved words.

**Theorem 2.** Suppose that  $\sum_k p_k |\log p_k|^q < \infty$ . Then as  $n \to \infty$ , almost surely,

$$\hat{C} = 1 - O(1/(\log n)^q). \tag{26}$$

Corollary 1. Suppose that  $\sum_k p_k |\log p_k|^q < \infty$ . Then as  $n \to \infty$ ,

$$1 - C = \mathbb{P}(X_{n+1} \notin S|S) = O_P(1/(\log n)^q). \tag{27}$$

*Proof.* This follows from the above theorem and Theorem 3 of [12] which implies  $|\hat{C} - \mathbb{P}(X_{n+1} \in S|S)| \leq o_P(1/(\log n)^q)$  because

$$0 \le \mathbb{P}(X_{n+1} \notin S|S) \le |1 - \hat{C}| + |\hat{C} - \mathbb{P}(X_{n+1} \in S|S)|$$
(28)

and 
$$O_P(1/(\log n)^q) + o_P(1/(\log n)^q) = O_P(1/(\log n)^q).$$

We defer the proofs of Theorems 1 and 2 to Appendix A. At the time of writing, the only other entropy estimators proved to be consistent and asymptotically first-order optimal in the finite entropy variance case that we are aware of are the MLE and Wyner and Foster's modified match length estimator. However, the  $O_P(1/\log n)$  rate, despite being optimal, is somewhat discouraging. It says that in the worst case we will need an exponential number of samples to estimate the entropy. Furthermore, the asymptotics are unable to distinguish the coverage adjusted estimator from the MLE, which has been observed to be severely biased. In the next section we use simulations to study the small-sample performance of the coverage adjusted estimator and the MLE, along with other estimators. The results suggest that in this regime their performances are quite different.

# 4 Simulation Study

We conducted a large number of simulations under varying conditions to investigate the performance of the coverage adjusted estimator (CAE) and compare with four other estimators:

- Empirical Plug-in (MLE): defined in (3).
- Miller-Maddow corrected MLE (MM): based on the asymptotic bias formula provided by Miller [13] and Basharin [3]. It is derived from equation (4) by estimating m by the number of distinct words observed  $\hat{m} = \sum_{k} 1\{n_k \geq 1\}$  and adding  $(\hat{m} 1)/(2n)$  to the MLE.
- Jackknife (JK): proposed by Zahl [27]. It is a bias-corrected version of the MLE obtained by averaging all n leave-one-out estimates.
- Best Upper Bounds (BUB): proposed by Paninski [16]. It is obtained by numerically minimizing a worst case error bound for a certain class of linear estimators for a distribution with known support size m.

The NSB estimator proposed by [14] was not included in our simulation comparison because of problems with the software and its computational cost. We also tried their asymptotic formula for their estimator in the "infinite (or unknown)" m case:

$$\psi(1)/\ln(2) - 1 + 2\log n - \psi(n - \hat{m}),\tag{29}$$

where  $\psi(z) = \Gamma'(z)/\Gamma(z)$  is the digamma function. However, we were also unable to get it to work because it seemed to increase unboundedly with the sample size, even for  $m = \infty$  cases.

There are two sets of experiments consisting of multiple trials. The first set of experiments concern some simple, but popular model distributions. The second set of experiments deal with neuronal data recorded from primate visual and avian auditory systems. It departs from the theoretical assumptions of Section 3 in that the observations are dependent.

Chao and Shen [5] also conducted a simulation study of the coverage adjusted estimator for distributions with small m and showed that it performs reasonably well even when there is a relatively large fraction of unobserved words. Their article also contains examples from real data sets concerning diversity of species. The experiments presented here are intended to complement their results and expand the scope.

#### **Practical Considerations**

We encountered a few practical hurdles when performing these experiments. The first is that the coverage adjusted estimator is undefined when the sample consists entirely of singletons. In this case  $\hat{C} = 0$  and  $\tilde{p} = 0$ . The probability of this event decays exponentially fast with the sample size, so it is only an issue for relatively small samples. To deal with this matter we replaced the denominator n in the definition of  $\hat{C}$  with n + 1. This minor modification does not affect the asymptotic behavior of the estimator, and allows it to be defined for all cases.<sup>3</sup>

The BUB estimator assumes that the number of words m is finite and requires that it be specified. m is usually unknown, but sometimes an upper-bound on m may be assumed. To understand the effect of this choice we tried three different variants on the BUB estimator's m parameter:

- Understimate (BUB-): The naive  $\hat{m}$  as defined above for the Miller-Maddow corrected MLE.
- Oracle value (BUB.0): The true m in the finite case and  $[2^H]$  in the infinite case.
- Overestimate (BUB+): Twice the oracle value for the first set of experiments and the maximum number of words  $|\mathcal{X}|$  for the second set of neuronal data experiments.

<sup>&</sup>lt;sup>3</sup>Another variation is to add .5 to the numerator and 1 to the denominator.

	support $(k =)$	$p_k$	Н	$Var[\log p(X)]$
Uniform	$1, \dots, 1024$	1/1024	10	0
$\mathbf{Zipf}$	$1, \dots, 1024$	$k^{-1}/\sum_{k} k^{-1}$	7.51	9.59
Poisson	$1,\ldots,\infty$	$1024^{k}/(k!e^{1024})$	7.05	1.04
$\mathbf{Geometric}$	$1,\ldots,\infty$	$(1023/1024)^{k-1}/1024$	11.4	2.08

Table 1: Standard models considered in the first set of experiments.

Although the BUB estimator is undefined for the m infinite case, we still tried using it, defining the m parameter of the oracle estimator to be  $\lceil 2^H \rceil$ . This is motivated by the Asymptotic Equipartition Property (AEP) [6], which roughly says that, asymptotically,  $2^H$  is the effective support size of the distribution. There are no theoretical guarantees for this heuristic use of the BUB estimator, but it did seem to work in the simulation cases below. Again, this is an oracle value and not actually known in practice. The implementation of the estimator was adapted from software provided by the author of [16] and its numerical tuning parameters were left as default.

#### **Experimental Setup**

In each trial we sample from a single distribution and compute each estimator's estimate of the entropy. Trials are repeated, with 1,000 independent realizations.

Standard Models We consider the four discrete distributions shown in Table 1. The uniform and truncated Zipf distributions have finite support (m = 1,024), while the Poisson and geometric have infinite support. The Zipf distribution is very popular and often used to model linguistic data. It is sometimes referred to as a "power law." We generated i.i.d. samples of varying sample size (n) from each distribution and computed the respective estimates. We also considered the distribution of distinct words in James Joyce's novel Ulysses. We found that results were very similar to that of the Zipf distribution and did not include them in this article.

Neuronal Data Here we consider two real neuronal data sets first presented in [22]. A subset of the data are available from the *Neural Prediction Challenge*<sup>4</sup>. We fit a variable length Markov chain (VLMC) to subsets of each data set and treated the fitted models as the truth. Our goal was not

<sup>4</sup>http://neuralprediction.berkeley.edu

	depth (msec)	$\mathcal{X}$	word length $T$	$ \mathcal{X} $	Н	H/T
Field L VLMC	232 (232)	$\{0,1\}^{10}$	10	1,024	1.51	0.151
	232(232)	$\{0,1\}^{15}$	15	32,768	2.26	0.150
V1 VLMC	3 (48)	$\{0, 1, \dots, 5\}^5$	5	7,776	8.32	1.66
	3 (48)	$\{0,1,\ldots,5\}^6$	6	46,656	9.95	1.66

Table 2: Fitted VLMC models. Entropy (H) was computed by Monte Carlo with  $10^6$  samples from the stationary distribution. H/T is the entropy of the word divided by its length.

to model the neuronal data exactly, but to construct an example which reflects real neuronal data, including any inherent dependence. This experiment departs from the assumption of independence for the theoretical results. See [10] for a general overview of the VLMC methodology.

From the first data set, we extracted 10 repeated trials, recorded from a single neuron in the Field L area of avian auditory system during natural song stimulation. The recordings were discretized into  $\Delta t = 1$  millisecond bins and consist of sequences of 0's and 1's indicating the absence or presence of a spike. We concatenated the ten recordings before fitting the VLMC (with state space  $\{0,1\}$ ). A complete description of the physiology and other information theoretic calculations from the data can be found in [9].

The other data set contained several separate single neuron recording sequences from the V1 area of primate visual system, during a dynamic natural image stimulation. We used the longest contiguous sequence from one particular trial. This consisted of 3,449 spike counts, ranging from 0 to 5. The counts are number of spikes occurring during consecutive  $\Delta t = 16$  millisecond periods. (For the V1 data, the state space of the VLMC is  $\{0, 1, 2, 3, 4, 5\}$ ). The resulting fits for both data sets are shown in Table 2. Note that for each VLMC, H/T is nearly the same for both choices of word length (cf. the remarks under equation (2) in Section 2).

The (maximum) depth of the VLMC is a measure of time dependence in the data. For the Field L data, the dependence is long, with the VLMC looking 232 time periods (232 msec) into the past. This may reflect the nature of the stimulus in the Field L case. For the V1 data, the dependence is short with the fitted VLMC looking only 3 time periods (48 msec) into the past.

Samples of length n were generated from the stationary distribution of the fitted VLMCs. We subdivided each sample into non-overlapping words of length T. Figure 2 shows this for the Field

L model with T = 10. We tried two different word lengths for each model. The word lengths and entropies are shown in Table 2. We then computed each estimator's estimate of entropy on the words and divided by the word length to get an estimate of the *entropy rate* of the word.

We treat m as unknown in this example and did not include the oracle BUB.0 in the experiment. We used the maximum possible value of m, i.e.  $|\mathcal{X}|$  for BUB+. In the case of Field L with T = 10, this is 1,024. The other values are shown in Table 2.

#### Results

**Standard Models** The results are plotted in Figures 3, 4. It is surprising that good estimates can be obtained with just a few observations. Estimating m from its empirical value marginally improves MM over the MLE. The naive BUB-, which also uses the empirical value of m, performs about the same as JK.

Bias apparently dominates the error of most estimators. The CAE estimator trades away bias for a moderate amount of variance. The RMSE results for the four distributions are very similar. The CAE estimator performs consistently well, even for smaller sample sizes, and is competitive with the oracle BUB.0 estimator. The Zipf distribution example seems to be the toughest case for the CAE estimator, but it still performs relatively well for sample sizes of at least 1,000.

Neuronal Data The results are presented in Figures 5 and 6. The effect of the dependence in the sample sequences is not clear, but all the estimators seem to be converging to the truth. CAE consistently performs well for both V1 and Field L, and really shines in the V1 example. However, for Field L there is not much difference between the estimators, except for BUB+.

BUB+ uses m equal to the maximum number of words  $|\mathcal{X}|$  and performs terribly because the data are so sparse. The maximum entropy corresponding to  $|\mathcal{X}|$  is much larger than the actual entropy. In the Field L case, the maximum entropies are 10 and 15, while the actual entropies are 1.51 and 2.26. In the V1 case, the maximum entropies are 12.9 and 15.5, while the actual entropies are 8.32 and 9.95. This may be the reason that the BUB+ estimator has such a large positive bias in both cases, because the estimator is designed to approximately minimize a balance between upper-bounds on worst case bias and variance.

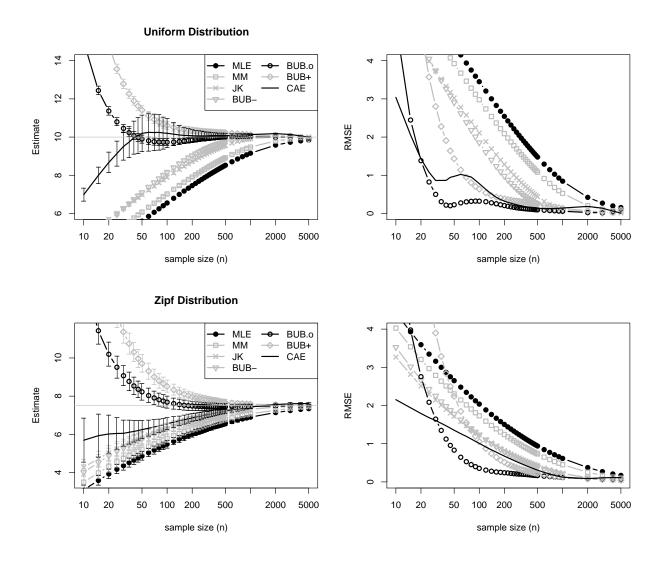


Figure 3: The two distributions considered here have finite support, with m=1,024. (Left) The estimated entropy for several different estimators, over a range of sample sizes n. The lines are average estimates taken over 1,000 independent realizations, and the vertical bars indicate  $\pm$  one standard deviation of the estimate. The actual value of H is indicated by a solid gray horizontal line. MM and JK are the Miller-Maddow and Jackknife corrected MLEs. BUB-, BUB.o, and BUB+ are the BUB estimator with its m parameter set to a naive  $\hat{m}$ , oracle m=1024, and twice the oracle m. CAE is the coverage adjusted estimator. (Right) The corresponding root mean squared error (RMSE). Bias dominates most estimates. For the uniform distribution, CAE and BUB.o have relatively small biases and perform very well for sample sizes as small as several hundred. For the Zipf case, the CAE estimator performs nearly as well as the oracle BUB.o for sample sizes larger than 500.

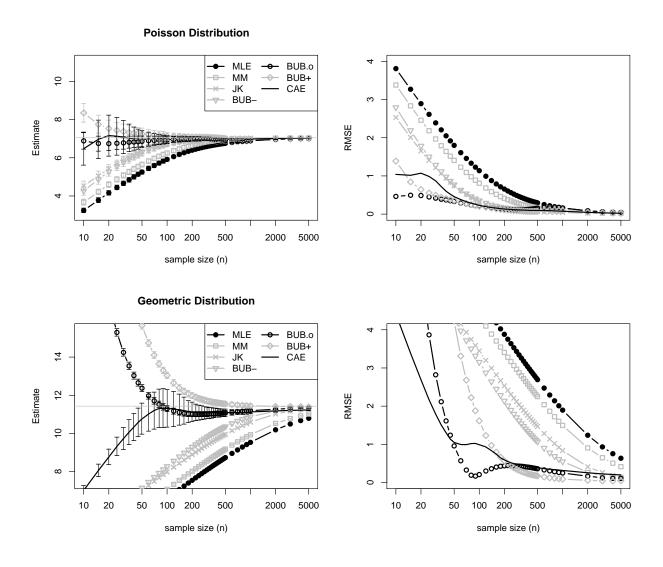


Figure 4: The two distributions considered here have infinite support, with  $m = \infty$ . (**Left**) The estimated entropy for several different estimators, over a range of sample sizes n. The lines are average estimates taken over 1,000 independent realizations, and the vertical bars indicate  $\pm$  one standard deviation of the estimate. The actual value of H is indicated by a solid gray horizontal line. MM and JK are the Miller-Maddow and Jackknife corrected MLEs. BUB-, BUB-, and BUB+ are the BUB estimator with its m parameter set to a naive  $\hat{m}$ , oracle  $m = \lceil 2^H \rceil$ , and twice the oracle m. CAE is the coverage adjusted estimator. (**Right**) The corresponding root mean squared error (RMSE). Results are very similar to those in the previous figure, the CAE estimator performs nearly as well as the oracle BUB.o.

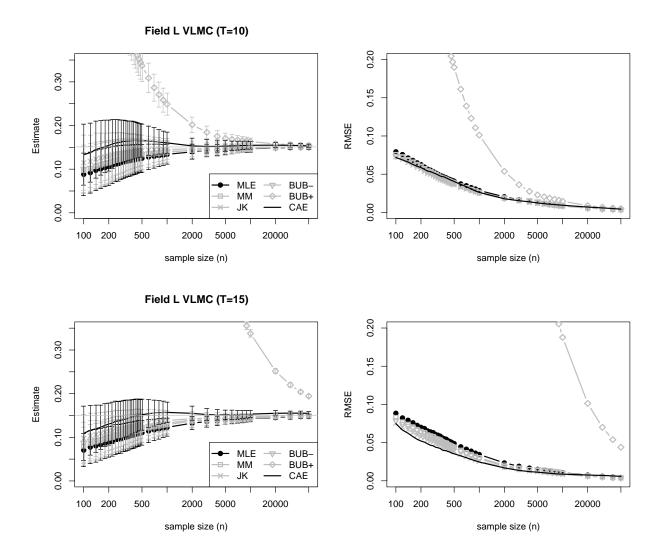


Figure 5: (**Left**) The estimated entropy rate for several different estimators. Samples of size n are drawn from a stationary VLMC used to model neuronal data from Field L of avian auditory system. A single sample corresponds to 1 millisecond of recording time. We followed the "direct method" and divided each sample sequence into words of length T. In the top row the word length is T=10 and the maximum number of words  $|\mathcal{X}|$  is 1,024. In the bottom row T=15 and  $|\mathcal{X}|=32,768$ . The lines are average estimates taken over 1,000 independent realizations, and the vertical bars indicate  $\pm$  one standard deviation of the estimate. The actual value of H/T is indicated by a solid gray horizontal line. MM and JK are the Miller-Maddow and Jackknife corrected MLEs. BUB- and BUB+ are the BUB estimator with its m parameter set to a naive  $\hat{m}$  and the maximum possible number of words  $|\mathcal{X}|$ : 1,024 for the top row and 32,768 for the bottom. CAE is the coverage adjusted estimator. (**Right**) The corresponding root mean squared error (RMSE). The BUB+ estimator has a considerably large bias in both cases. The CAE estimator has a moderate balance of bias and variance and shows a visible improvement over all other estimators in the larger (T=15) word case.

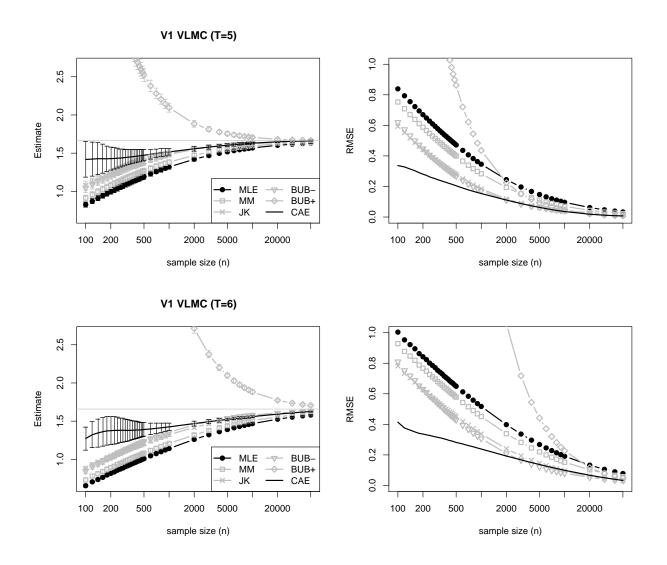


Figure 6: (**Left**) The estimated entropy rate for several different estimators. The samples of size n are drawn from a stationary VLMC used to model neuronal data from V1 of primate visual system. A single sample corresponds to 16 milliseconds of recording time. We followed the "direct method" and divided each sample sequence into words of length T. In the top row the word length is T=5 and the maximum number of words  $|\mathcal{X}|$  is 7,776. In the bottom row T=6 and  $|\mathcal{X}|=46,656$ . The lines are average estimates taken over 1,000 independent realizations, and the vertical bars indicate  $\pm$  one standard deviation of the estimate. The actual value of H/T is indicated by a solid gray horizontal line. MM and JK are the Miller-Maddow and Jackknife corrected MLEs. BUB- and BUB+ are the BUB estimator with its m parameter set to a naive  $\hat{m}$  and the maximum possible number of words: 7,776 for the top row and 46,656 for the bottom. CAE is the coverage adjusted estimator. (**Right**) The corresponding root mean squared error (RMSE). The CAE estimator has the smallest bias and performs much better than the other estimators across all sample sizes.

## Summary

The coverage adjusted estimator is a good choice for situations where m is unknown and/or infinite. In these situations, the use of an estimator which requires specification of m is disadvantageous because a poor estimate (or upper-bound) of m, or the "effective" m in the infinite case, leads to further error in the estimate. BUB.0, which used the oracle m, performed well in most cases. However, it is typically not available in practice, because m is usually unknown.

The Miller-Maddow corrected MLE, which used the empirical value of m, improved on the MLE only marginally. BUB-, which is BUB with the empirical value of m, performed better than the MLE. It appeared to work in some cases, but not others. For BUB+, where we overestimated or upper-bounded m (by doubling the oracle m, or using the maximal  $|\mathcal{X}|$ ), the bias and RMSE increased significantly over BUB.o for small sample sizes. It appeared to work in some cases, but not others-always alternating with BUB-. In the case of the neuronal data models, BUB+ performed very poorly. In situations like this, even though an upper-bound on m is known, it can be much larger than the "effective" m, and result in a gross error.

#### 5 Conclusions

Our study has emphasized the value of viewing entropy estimation as a problem of sampling from a population, here a population of words made up of spike train sequence patterns. The coverage adjusted estimator performed very well in our simulation study, and it is very easy to compute. When the word length m is known, the BUB estimator can perform better. In practice, however, m is usually unknown and, as seen in V1 and Field L examples, assuming an upper bound on it can result in a large error. The coverage-adjusted estimator therefore appears to us to be a safer choice.

Other estimates of the probabilities of observed words, such as the profile-based estimator proposed by Orlitsky et al. [15], might be used in place of  $\tilde{P}$  in the coverage adjusted entropy estimator but that is beyond the scope of this article.

The V1 and Field L examples have substantial dependence structure, yet methods derived

under the i.i.d. assumption continue to perform well. It may be shown that both the direct method and the coverage-adjusted estimator remain consistent under the relatively weak assumption of stationarity and ergodicity, but the rate of convergence will depend on mixing conditions. On the other hand, in the non-stationary case these methods become inconsistent. Stationarity is, therefore, a very important assumption. We intend to discuss these issue at greater length in a separate paper.

As is clear from our simulation study, the dominant source of error in estimating entropy is often bias, rather than variance, which is typically not captured from computed standard errors. An important problem for future investigation would therefore involve data-driven estimation of bias in the case of unknown or infinite m.

# Acknowledgements

The authors thank both the Theunissen Lab and Gallant Lab at the University of California, Berkeley for providing the data sets. They also thank J. Victor and L. Paninski for helpful comments and discussions on an earlier version of this work presented at the SAND3 poster session. V. Q. Vu would like to gratefully acknowledge support from a NSF VIGRE Graduate Fellowship and from NIDCD grant DC 007293. B. Yu would like to gratefully acknowledge support from NSF grants DMS-03036508, DMS-0605165, DMS-IGMS, ARO grant W911NF-05-1-0104, and a fellowship from the John Simon Guggenheim Memorial Foundation. This work began while Kass was a Miller Institute Visiting Research Professor at the University of California, Berkeley. Support from the Miller Institute is greatly appreciated. Kass's work was also supported in part by NIMH grant RO1-MH064537-04.

## A Proofs

We first prove Theorem 2. The proof builds on the following application of a standard concentration technique.

**Lemma 1.**  $\hat{C} \rightarrow 1$  almost surely.

*Proof.* Consider the number of singletons  $f_1$  as a function of  $x_1^n = (x_1, \ldots, x_n)$ . Modifying a single coordinate of  $x_1^n$  changes the number of singletons by at most 2 because the number of words affected by such a change is at most 2. Hence  $\hat{C} = 1 - f_1/n$  changes by at most 2/n. Using McDiarmid's method of bounded differences, i.e. the Hoeffding-Azuma Inequality, gives

$$\mathbb{P}(|\hat{C} - \mathbb{E}\hat{C}| > \epsilon) \le 2e^{-\frac{1}{2}n\epsilon^2} \tag{30}$$

and by consequence of the Borel-Cantelli Lemma,  $|C - \mathbb{E}\hat{C}| \to 0$  almost surely. To show that  $\mathbb{E}\hat{C} \to 1$ , we note that  $1 \ge (1 - p_k)^{n-1} \to 0$  for all  $p_k > 0$  and

$$|1 - \mathbb{E}\hat{C}| = \mathbb{E}\frac{1}{n} \sum_{k} 1\{n_k = 1\}$$
 (31)

$$= \sum_{k} p_k (1 - p_k)^{n-1} \to 0 \tag{32}$$

as  $n \to \infty$  by the Bounded Convergence Theorem.

Proof of Proposition 1. The bias is

$$\mathbb{E}\hat{C} - \mathbb{P}(X_{n+1} \in S) = \mathbb{P}(X_{n+1} \notin S) - \mathbb{E}(1 - \hat{C})$$
(33)

$$= \sum_{k} p_k (1 - p_k)^n - \sum_{k} p_k (1 - p_k)^{n-1}$$
(34)

$$= -\sum_{k} p_k^2 (1 - p_k)^{n-1}. (35)$$

This quantity is trivially non-positive, and a little bit of calculus shows that the bias is maximized

by the uniform distribution  $p_k = 1/n$ :

$$\sum_{k} p_k^2 (1 - p_k)^{n-1} \le \sum_{k} p_k \max_{0 \le x \le 1} x (1 - x)^{n-1}$$
(36)

$$= \max_{0 \le x \le 1} x (1 - x)^{n - 1} \tag{37}$$

$$= (1 - 1/n)^{n-1}/n (38)$$

The variance bound can be deduced from equation (30), because  $\operatorname{Var} \hat{C} = \int_0^\infty \mathbb{P}(|\hat{C} - \mathbb{E}\hat{C}|^2 > x) dx$  and (30) implies

$$\int_{0}^{\infty} \mathbb{P}(|\hat{C} - \mathbb{E}\hat{C}|^{2} > x) dx \le \int_{0}^{\infty} 2e^{-\frac{1}{2}nx} dx = 4/n.$$
 (39)

Proof of Theorem 2. From (30) we conclude that  $\hat{C} = \mathbb{E}\hat{C} + O_P(n^{-1/2})$ . So it suffices to show that  $\mathbb{E}\hat{C} = 1 + O(1/(\log n)^q)$ . Let  $\epsilon_n = 1/\sqrt{n}$ . We split the summation in (32):

$$|1 - \mathbb{E}\hat{C}| = \sum_{k: p_k < \epsilon_n} p_k (1 - p_k)^{n-1} + \sum_{k: p_k > \epsilon_n} p_k (1 - p_k)^{n-1}$$
(40)

Using Lemma 2 below, the first term on the right side is

$$\sum_{k: p_k \le \epsilon_n} p_k (1 - p_k)^{n-1} \le \sum_{k: p_k \le \epsilon_n} p_k = O(1/(\log n)^q)$$
(41)

The second term is

$$\sum_{k:p_k > \epsilon_n} p_k (1 - p_k)^{n-1} \le (1 - \epsilon_n)^{n-1} \sum_{k:p_k > \epsilon_n} p_k \tag{42}$$

$$\leq (1 - \epsilon_n)^{n-1} 
\tag{43}$$

$$\leq \exp(-(n-1)/\sqrt{n})\tag{44}$$

by the well-known inequality  $1 + x \le e^x$ .

Lemma 2 (Wyner and Foster [26]).

$$\sum_{k: p_k \le \epsilon} p_k \le \frac{\sum_k p_k |\log p_k|^q}{\log(1/\epsilon)^q}$$

*Proof.* Since  $\log(1/x)$  is a decreasing function,

$$\sum_{k: p_k \le \epsilon} p_k \left| \log \frac{1}{p_k} \right|^q \ge \sum_{k: p_k \le \epsilon} p_k \left| \log \frac{1}{\epsilon} \right|^q \tag{45}$$

and then we collect the  $\log(1/\epsilon)^q$  term to the left side to derive the claim.

Proof of Theorem 1. Using the result of Wyner and Foster that under the above assumptions,  $\hat{H} = H + O_P(1/\log n)$ , it suffices to show  $|\tilde{H} - \hat{H}| = O_P(1/\log n)$ . All summations below will only be over k such that  $\hat{p}_k > 0$  or  $p_k > 0$ . It is easily verified that

$$\tilde{H} - \hat{H} = -\sum_{k} \frac{\tilde{p}_k \log \tilde{p}_k}{1 - (1 - \tilde{p}_k)^n} - \hat{p}_k \log \hat{p}_k \tag{46}$$

$$= \underbrace{-\sum_{k} \left[ \frac{\hat{C}}{1 - (1 - \tilde{p}_k)^n} - 1 \right] \hat{p}_k \log \hat{p}_k}_{D_n}$$

$$\tag{47}$$

$$\underbrace{-\sum_{k} \frac{\hat{C}\hat{p}_{k} \log \hat{C}}{1 - (1 - \tilde{p}_{k})^{n}}}_{R_{n}} \tag{48}$$

To bound  $R_n$  we will use the  $O_P(1/(\log n)^2)$  rate of  $\hat{C}$  from Theorem 2. Note that  $\hat{C}/n \leq \hat{C}\hat{p}_k = \tilde{p}_k \leq 1$  and by the decreasing nature of  $1/[1-(1-\tilde{p}_k)^n]$ 

$$|R_n| \le \frac{|\log \hat{C}|}{1 - (1 - \hat{C}/n)^n} \sum_k \hat{p}_k = \frac{|\log \hat{C}|}{1 - (1 - \hat{C}/n)^n}$$
(49)

By Lemma 1,  $\hat{C} \to 1$  almost surely and since  $x_n \to 1$  implies  $(1 - x_n/n)^n \to e^{-1}$ , the right side is  $\sim |\log \hat{C}|/(1 - e^{-1}) = O_P(1/(\log n)^2)$ . As for  $D_n$ ,

$$|D_n| \le -\sum_k \frac{|\hat{C} - 1| + (1 - \tilde{p}_k)^n}{1 - (1 - \tilde{p}_k)^n} \hat{p}_k \log \hat{p}_k \tag{50}$$

and since  $\tilde{p}_k \geq \hat{C}/n$  whenever  $\tilde{p}_k > 0$ ,

$$-\sum_{k} \frac{|\hat{C} - 1|}{1 - (1 - \tilde{p}_{k})^{n}} \hat{p}_{k} \log \hat{p}_{k} \le \frac{|\hat{C} - 1|}{1 - (1 - \hat{C}/n)^{n}} \hat{H}$$
(51)

$$\sim \frac{|\hat{C} - 1|}{1 - e^{-1}} \hat{H}$$
 (52)

$$= O_P(1/(\log n)^2) \tag{53}$$

because  $\hat{H}$  is consistent. The remaining part of  $D_n$  will require a bit more work and we will split it according to the size of  $\hat{p}_k$ . Let  $\epsilon_n = \log n/n$ . Then

$$-\sum_{k} \frac{(1-\tilde{p}_{k})^{n}}{1-(1-\tilde{p}_{k})^{n}} \hat{p}_{k} \log \hat{p}_{k} = -\sum_{k:\hat{p}_{k} \leq \epsilon_{n}} \frac{(1-\tilde{p}_{k})^{n}}{1-(1-\tilde{p}_{k})^{n}} \hat{p}_{k} \log \hat{p}_{k}$$

$$-\sum_{k:\hat{p}_{k} > \epsilon_{n}} \frac{(1-\tilde{p}_{k})^{n}}{1-(1-\tilde{p}_{k})^{n}} \hat{p}_{k} \log \hat{p}_{k}$$
(54)

Similarly to our previous argument,  $\frac{(1-\tilde{p}_k)^n}{1-(1-\tilde{p}_k)^n}$  is decreasing in  $\tilde{p}_k$ . So the second summation on the right side is

$$-\sum_{k:\hat{p}_{k}>\epsilon_{n}} \frac{(1-\tilde{p}_{k})^{n}}{1-(1-\tilde{p}_{k})^{n}} \hat{p}_{k} \log \hat{p}_{k} \le \frac{(1-\epsilon_{n})^{n}}{1-(1-\epsilon_{n})^{n}} \hat{H}$$
(55)

$$=O_P(1/n) \tag{56}$$

For the remaining summation, we use the fact that  $\tilde{p}_k \geq \hat{C}/n$  and the monotonicity argument once more.

$$-\sum_{k:\hat{p}_k < \epsilon_n} \frac{(1-\tilde{p}_k)^n}{1 - (1-\tilde{p}_k)^n} \hat{p}_k \log \hat{p}_k \le -\frac{(1-\hat{C}/n)^n}{1 - (1-\hat{C}/n)^n} \sum_{k:\hat{p}_k < \epsilon_n} \hat{p}_k \log \hat{p}_k \tag{57}$$

By the consistency of  $\hat{C}$ , the leading term converges to the constant  $e^{-1}/(1-e^{-1})$  and can be ignored. Since  $-\log \hat{p}_k \leq \log n$ ,

$$-\sum_{k:\hat{p}_k \le \epsilon_n} \hat{p}_k \log \hat{p}_k \le \log n \sum_{k:\hat{p}_k \le \epsilon_n} \hat{p}_k \tag{58}$$

We split the summation once last time, but according to the size of  $p_k$ .

$$\log n \sum_{k: \hat{p}_k \le \epsilon_n} \hat{p}_k \le \log n \left[ \sum_{k: p_k > 1/\sqrt{n}} \epsilon_n + \sum_{k: p_k \le 1/\sqrt{n}} \hat{p}_k \right]$$

$$\le \frac{(\log n)^2}{\sqrt{n}} + \log n \sum_{k: p_k \le 1/\sqrt{n}} \hat{p}_k,$$
(60)

$$\leq \frac{(\log n)^2}{\sqrt{n}} + \log n \sum_{k: p_k \leq 1/\sqrt{n}} \hat{p}_k, \tag{60}$$

where we have used the fact that  $|\{k: p_k > 1/\sqrt{n}\}| \leq \sqrt{n}$ . Taking expectation, applying Lemma 2 and Markov's Inequality shows that

$$= \log n \sum_{k: p_k \le 1/\sqrt{n}} \hat{p}_k = O_P(1/\log n)$$

$$\tag{61}$$

The proof is complete because  $(\log n)^2/\sqrt{n}$  is also  $O(1/\log n)$ .

# References

- [1] A. Antos and I. Kontoyiannis. Convergence properties of functional estimates for discrete distributions. Random Structures and Algorithms, 19:163–193, 2001.
- [2] J. Ashbridge and I. B. J. Goudie. Coverage-adjusted estimators for mark-recapture in heterogeneous populations. Communications in Statistics-Simulation, 29:1215–1237, 2000.
- [3] G. P. Basharin. On a statistical estimate for the entropy of a sequence of independent random variables. Theory of Probability and its Applications, 4:333–336, 1959.
- [4] A. Borst and F. E. Theunissen. Information theory and neural coding. *Nature Neuroscience*, 2(11):947-957, 1999.
- [5] A. Chao and T.-J. Shen. Nonparametric estimation of shannon's index of diversity when there are unseen species in sample. Environmental and Ecological Statistics, 10:429–443, 2003.
- [6] T. Cover and J. Thomas. Elements of Information Theory. Wiley, 1991.

- [7] I. J. Good. The population frequencies of species and the estimation of population parameters. Biometrika, 40(3/4):237-264, 1953.
- [8] D. G. Horvitz and D. J. Thompson. A generalization of sampling without replacement from a finite universe. *Journal of the American Statistical Association*, 47(260):663–685, 1952.
- [9] A. Hsu, S. M. N. Woolley, T. E. Fremouw, and F. E. Theunissen. Modulation power and phase spectrum of natural sounds enhance neural encoding performed by single auditory neurons. *The Journal of Neuroscience*, 24(41):9201–9211, 2004.
- [10] M. Mächler and P. Bühlmann. Variable length markov chains: Methodology, computing and software. Technical Report 104, ETH Zurich, 2002.
- [11] D. M. MacKay and W. S. McCulloch. The limiting information capacity of a neuronal link. Bulletin of Mathematical Biophysics, 14:127–135, 1952.
- [12] D. McAllester and R. E. Schapire. On the convergence rate of good-turing estimators. In Proceedings 13th Annual Conference on Computational Learning Theory, pages 1–6, Stanford University, 2000. Morgan Kaufmann, San Francisco.
- [13] G. Miller. Note on the bias of information estimates. In H. Quastler, editor, Information Theory in Psychology: Problems and Methods II-B, pages 95–100. Free Press, Glencoe, IL, 1955.
- [14] I. Nemenman, W. Bialek, and R. de Ruyter van Steveninck. Entropy and information in neural spike trains: Progress on the sampling problem. *Physical Review E*, 69(5):056111, 2004.
- [15] A. Orlitsky, N. P. Santhanam, K. Viswanathan, and J. Zhang. On modeling profiles instead of values. In *Conference on Uncertainty in Artificial Intelligence*, pages 426–435, Banff, Canada, 2004.
- [16] L. Paninski. Estimation of entropy and mutual information. Neural Computation, 15:1191– 1253, 2003.

- [17] D. H. Perkel and T. H. Bullock. Neural coding: A report based on an nrp work session. Neurosciences Research Program Bulletin, 6:219–349, 1968.
- [18] F. Rieke, R. de Ruyter van Steveninck, and W. Bialek. Spikes: Exploring the Neural Code. MIT Press, 1997.
- [19] H. E. Robbins. Estimating the total probability of the unobserved outcomes of an experiment.

  The Annals of Mathematical Statistics, 39(1):256–257, 1968.
- [20] C. E. Shannon. The mathematical theory of communication. *Bell System Technical Journal*, 27:379–423, 1948.
- [21] S. P. Strong, R. Koberle, R. de Ruyter van Steveninck, and W. Bialek. Entropy and information in neural spike trains. *Physical Review Letters*, 80(1):197–200, 1998.
- [22] F. E. Theunissen, S. V. David, N. C. Singh, A. Hsu, W. E. Vinje, and J. L. Gallant. Estimating spatio-temporal receptive fields of auditory and visual neurons from their responses to natural stimuli. *Network*, 12(3):289–316, 2001.
- [23] J. D. Victor. Asymptotic bias in information estimates and the exponential (bell) polynomials.

  Neural Computation, 12:2797–2804, 2000.
- [24] N. Wiener. Cybernetics: or Control and Communication in the Animal and the Machine. John Wiley & Sons, 1948.
- [25] D. Wolpert and D. Wolf. Estimating functions of probability distributions from a finite set of samples. *Physical Review E*, 52(6):6841–6853, 1995.
- [26] A. J. Wyner and D. Foster. On the lower limits of entropy estimation. IEEE Transactions on Information Theory, submitted for publication, 2003.
- [27] S. Zahl. Jackknifing an index of diversity. *Ecology*, 58:907–913, 1977.